Corner of Temple & George Streets | New Haven, CT | New Haven County

RETAIL SPACE FOR LEASE

3,417 SF - 28,238 SF AVAILABLE



BROKER CONTACT

CRAIG BENSON

914-237-3400, Ext. 105 Craig@RoyalPropertiesInc.com **JEFF KINTZER**

914-237-3400, Ext. 103 Jeff@RoyalPropertiesInc.com



Corner of Temple & George Streets | New Haven, CT | New Haven County

RETAIL SPACE FOR LEASE

3,417 SF - 28,238 SF AVAILABLE





AVAILABLE:

3,417 - 28,238 SF

NEIGHBORING TENANTS:

Yale New Haven Hospital, Shubert Theatre, College Street Music Hall, Yale British Art Museum, Yale University, Walgreens, Urban Outfitters, Lululemon, J. Crew, Chipotle, Rite Aid, CVS, Foot Locker, Club Pilates, Snipes, IKEA, Hilton, Stop & Shop, and many more

TRAFFIC COUNTS:

4,200 Cars Per Day Along Temple Street 9,500 Cars Per Day Along George Street

ADDITIONAL INFORMATION:

- Former Criterion Cinemas
- Located in Downtown New Haven in the Heart of the Central Business & Entertainment District
- Ground Floor of Temple Square, a 152,000 SF Mixed-Use Redevelopment which Includes 44 Luxury Residences
- Across From Gateway Community College (6,000± Students)

RENT:

Call For Details

CAM/TAXES:

Call For Details

BROKER CONTACT

CRAIG BENSON 914-237-3400, Ext.

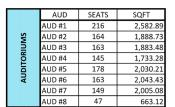
914-237-3400, Ext. 105 Craig@RoyalPropertiesInc.com **JEFF KINTZER** 914-237-3400, Ext. 103

Jeff@RoyalPropertiesInc.com



Corner of Temple & George Streets | New Haven, CT | New Haven County

3,417 SF - 28,238 SF AVAILABLE



SUBTOTAL: 14,830.22 SQFT

>	NAME	SQFT
BACK OF THE HOUSE ICES/STORAGE/KITCHEIROSCECTION BOOTHS)	P.B. #1	253.37
	P.B. #2 & 3	644.37
	P.B. #4	393.84
AG N	P.B. #5	304.14
F S 5	P.B. #6 & 7	1,390.43
BACK OF THE HOUSE (OFFICES/STORAGE/KITCHEN/ PROJECTION BOOTHS)	P.B. #8	-
	P.B. #9	-
	KITCHEN	664
Ō	OFFICE /STORAGE	607.48
	SUBTOTAL	4 257 62

MON	NAME	SQFT
	CONCESSION	771.31
AR	LOBBY	2,209.95
8	RESTROOMS	765.34

SUBTOTAL: 3,746.60 SQFT

NO	NAME	SQFT	
CIRCULATIO	CORRIDORS	4,604.88	
		4.604.88	SOFT

TOTAL 27,439.33 SQFT





Corner of Temple & George Streets | New Haven, CT | New Haven County

3,417 SF - 28,238 SF AVAILABLE



 □ RETAIL #1 (WITH MEZZANINE)
 6,352 SQ FT

 □ RETAIL #2
 3,417 SQ FT

 □ RETAIL #3
 3,471 SQ FT

 □ RETAIL #4
 14,412 SQ FT

 □ SERVICE CORRIDOR
 586 SQ FT

TOTAL SQ FT: 28,238 SQ FT



RETAIL MEZZANINE ROYAL

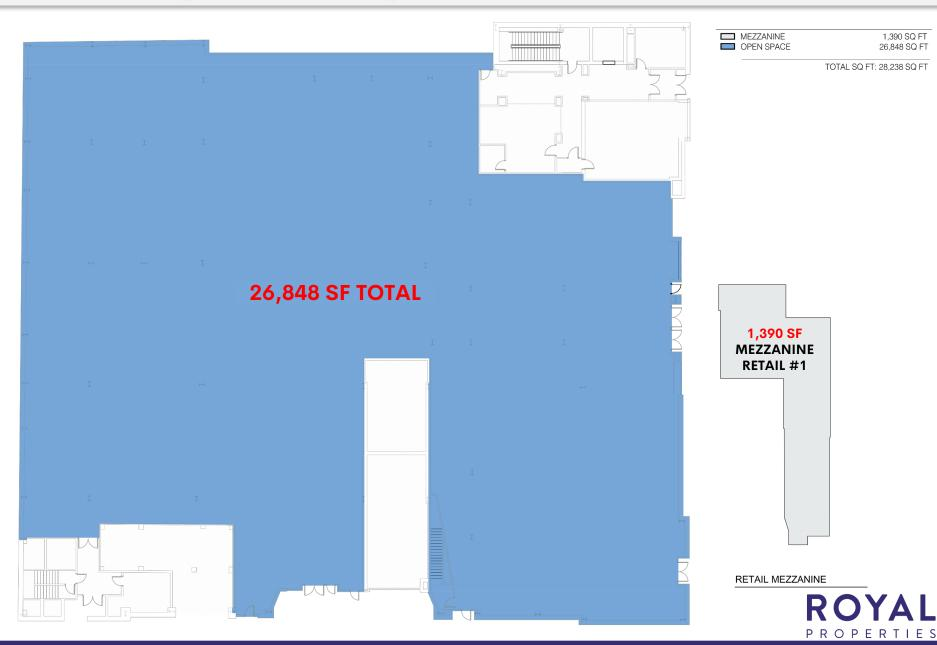
Corner of Temple & George Streets | New Haven, CT | New Haven County

RETAIL SPACE FOR LEASE

1,390 SQ FT

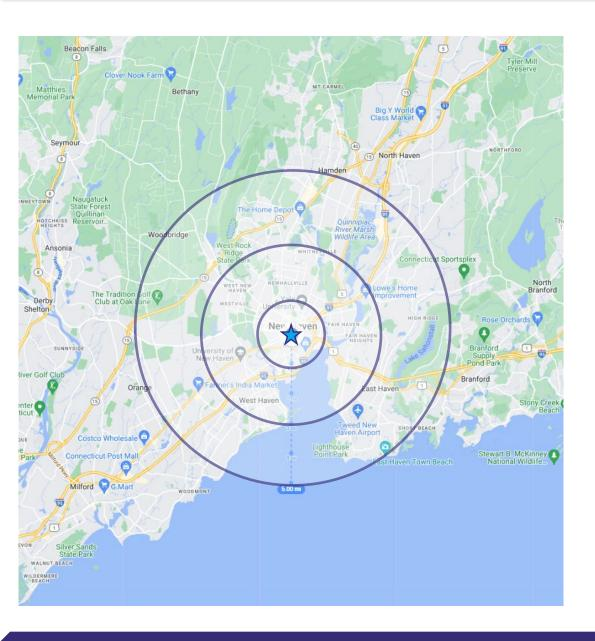
26.848 SQ FT

3,417 SF - 28,238 SF AVAILABLE



Corner of Temple & George Streets | New Haven, CT | New Haven County

3,417 SF - 28,238 SF AVAILABLE



1 Mile Radius				
2024 Est. Population	36,054			
2024 Est. Avg. HH Income	\$68,136			
Households	14,759			
Total Employees	73,902			
3 Mile Radius				
2024 Est. Population	158,571			
2024 Est. Avg. HH Income	\$75,077			
Households	60,068			
Total Employees	113,254			
5 Mile Radius				
2024 Est. Population	255,820			
2024 Est. Avg. HH Income	\$84,988			
Households	100,814			
Total Employees	154,818			

PROPERTIES

Corner of Temple & George Streets | New Haven, CT | New Haven County

3,417 SF - 28,238 SF AVAILABLE

